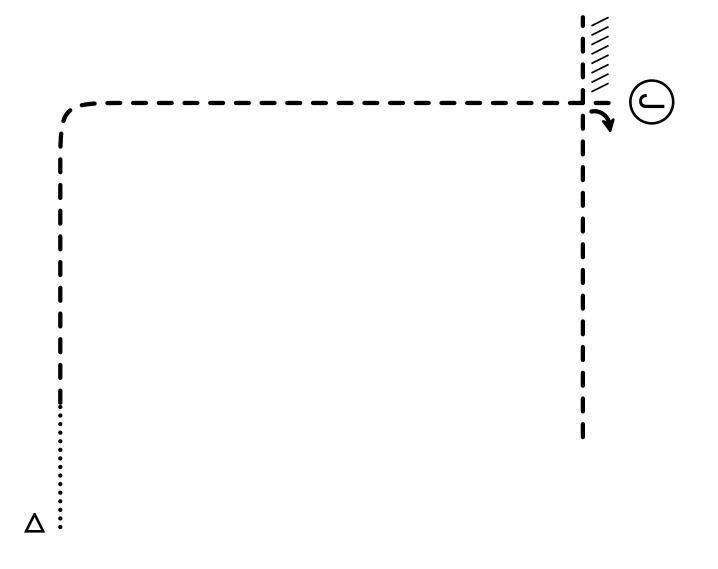
Show: Spring Fling Open Horse Show

Date: 3/16/2024

Classes: 1. Adult Western Showmanship 19 & 2. Youth Western Showmanship 14-18 3. Youth Western Showmanship 10-13



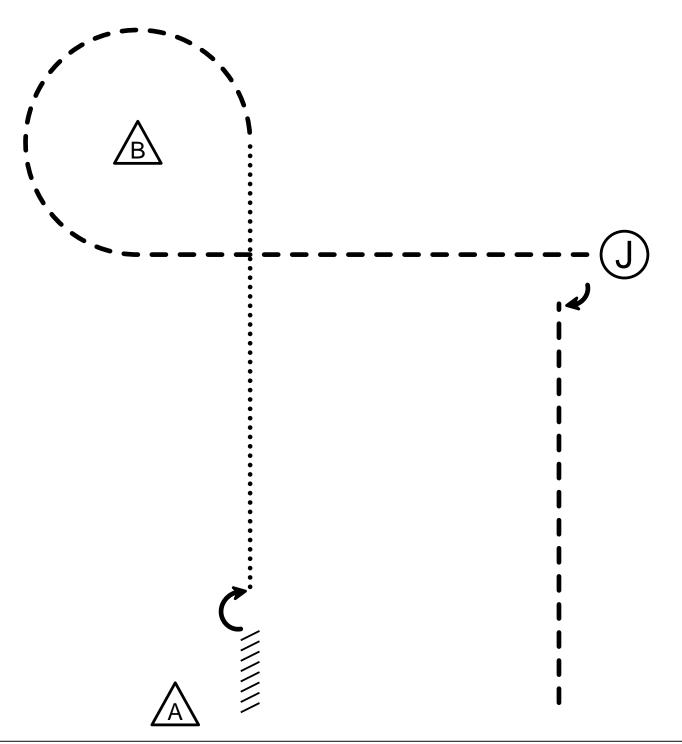
### Be ready at cone

- 1. Walk approximately 2 horse lengths
- 2. Trot curve to judge
- 3. Stop with head at the judge and set up
- 4. Inspection
- 5. After dismissed, turn 90°
- 6. Back one horse length
- 7. Trot to exit

Show: Spring Fling Open Horse Show

Date: 3/16/2024

Classes: 4. \$100 Open Showmanship

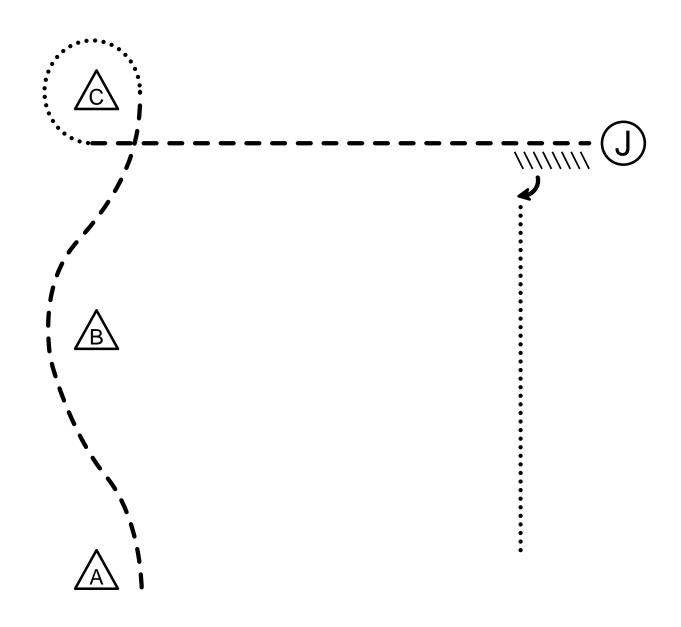


- 1. Back four steps
- 2. Turn 180°
- 3. Walk to B
- 4. At B, trot around B and to the judge, set up for inspection 5. When dismissed, perform a 90° turn and trot straight away from the judge

Show: Spring Fling Open Horse Show

**Date:** 3/16/2024

Classes: 5. Non-Stock Type Showmanship 6. Adult English Showmanship 7. Youth English Showmanship



### Be ready at A

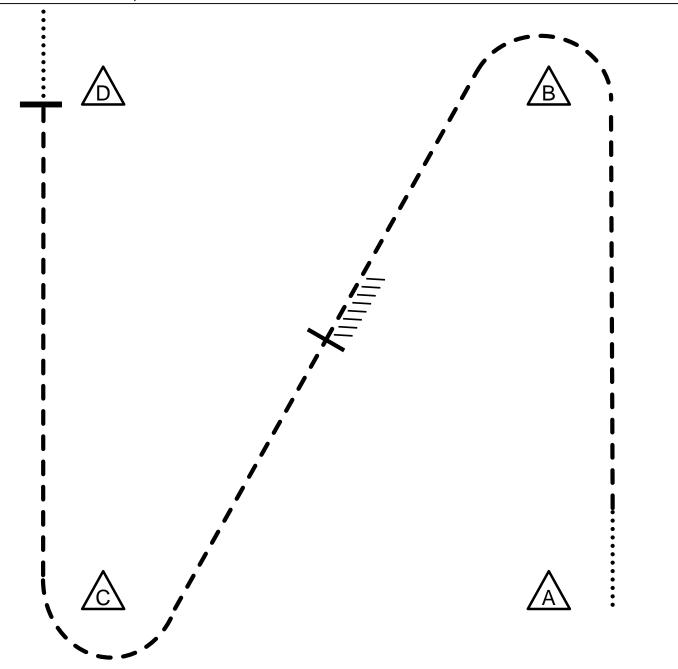
- 1. When acknowledged, trot from A, around B and to C
- 2. Walk a tight circle around C
- 3. Trot to judge
- 4. Stop and set up for inspection5. When dismissed, back approximately one horse length6. Perform a 90° turn and walk away from judge

# **EQUITATION**

**Show:** Spring Fling Open Horse Show

**Date:** 3/16/2024

Classes: 14. Non-Stock Type W/T Equitation 15. Adult W/T Equitation 19 & 16. Youth W/T Equitation 14-18 17. Youth W/T Equitation 10-13



## Be ready at cone A

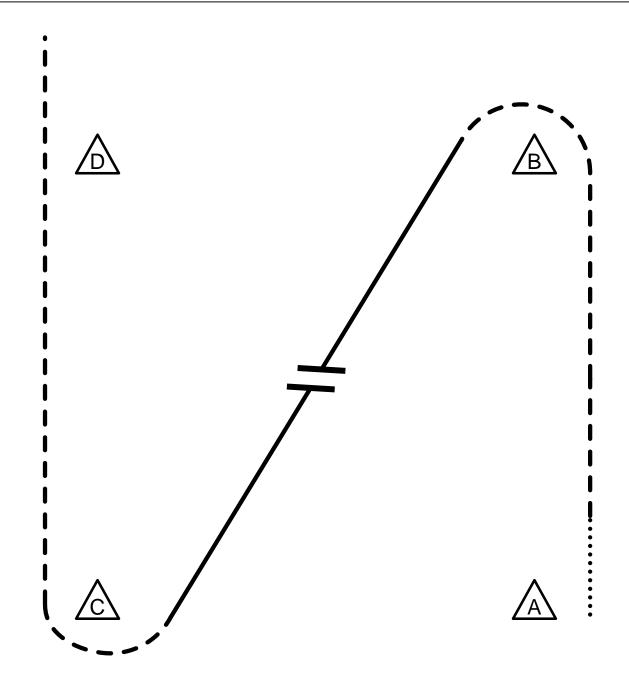
- 1. Walk two horse lengths from A
- 2. Sitting trot to B
- 3. Posting trot
- 4. Stop in middle and back one horse length
- 5. Sitting trot to C
- 6. Posting trot to D
- 7. Stop at D; Walk to exit

## **EQUITATION**

Show: Spring Fling Open Horse Show

Date: 3/16/2024

Classes: 26. Adult Equitation 19 & 27. Youth Equitation 14-18 28. Youth Equitation 10-13



- Be ready at cone A

  1. Walk two horse lengths from A

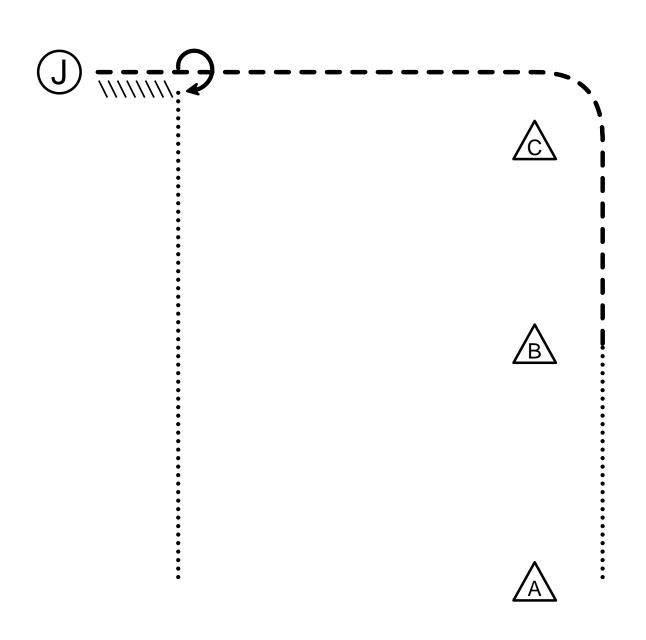
  2. Trot right diagonal around B
- 3. Canter left lead to middle

4. Simple lead change
5. Canter right lead to C
6. Trot left diagonal around C to D
Pattern is complete after passing D

Show: Spring Fling Open Horse Show

**Date:** 3/16/2024

Classes: 30. Youth Ranch Horse Showmanship 31. Adult Ranch Horse Showmanship



### Be ready at A

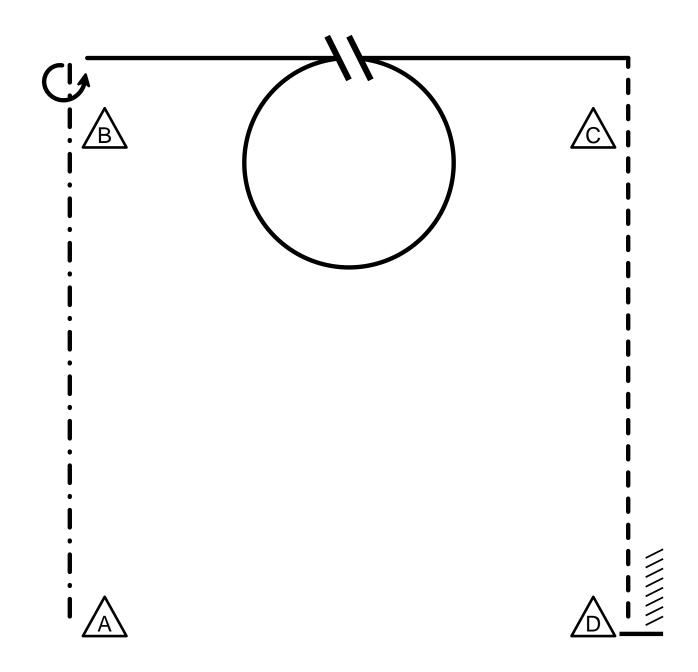
- 1. Walk to B
- 2. Trot to C
- 3. Trot square corner
- 4. Trot to judge
- 5. Stop and set up for inspection6. When dismissed back approximately one horse length7. Perform a 270° turn and walk straight away

# RANCH HORSEMANSHIP

Show: Spring Fling Open Horse Show

**Date:** 3/16/2024

Classes: 37. Youth Ranch Horsemanship 38. Adult Ranch Horsemanship



- **Be ready at A**1. Extended jog from A past B
  2. Turn 270° left

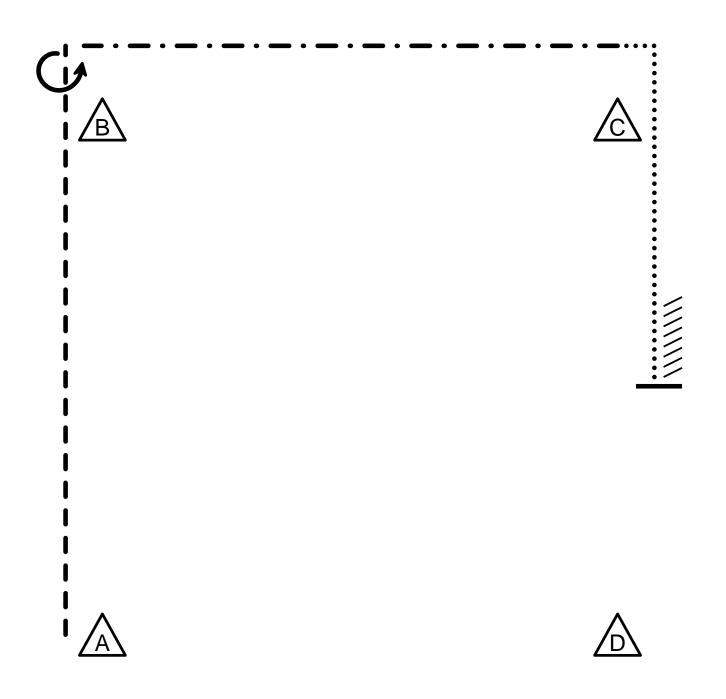
- 3. Lope left lead halfway to C4. Change leads and lope a small, slow circle right
- 5. Lope past C
- 6. Jog to D
- 7. Stop and back one horse length

# RANCH HORSEMANSHIP

Show: Spring Fling Open Horse Show

**Date:** 3/16/2024

Classes: 39. Open W/T Ranch Horsemanship 40. Youth W/T Ranch Horsemanship



#### Be ready at A

- 1. Jog from A past B 2. Turn 270° left

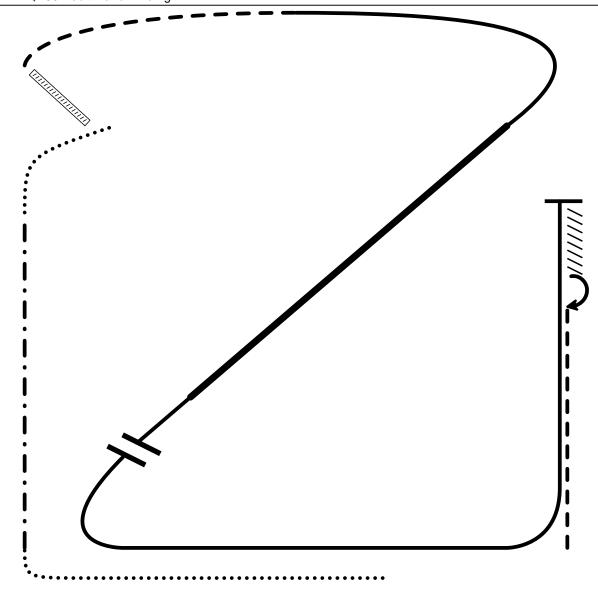
- 3. Extended jog to C
  4. Walk around C halfway to D
- 5. Stop and back one horse length

# RANCH RIDING

Show: Spring Fling Open Horse Show

Date: 3/16/2024

Classes: 41. \$100 Youth Ranch Riding 42. \$100 Adult Ranch Riding



- 1. Walk
- 2. Extended trot
- 3. Walk
- 4. Stop, side pass log left
- 5. Trot

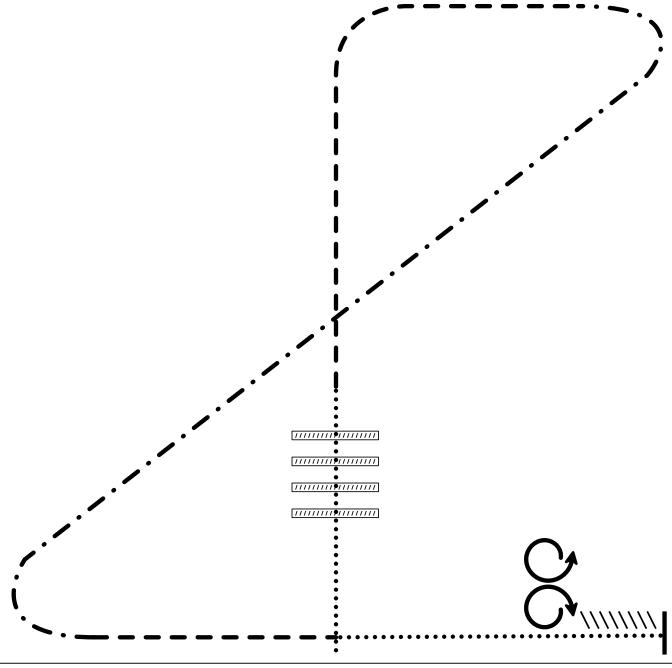
- 6. Lope right lead7. Extended lope (right lead)8. Collect lope and change leads (simple or flying)
- 9. Lope left lead
- 10. Stop and back
  11. 180° turn to right
  12. Trot

# RANCH RIDING

**Show:** Spring Fling Open Horse Show

**Date:** 3/16/2024

Classes: 43. \$100 Open W/T Ranch Riding

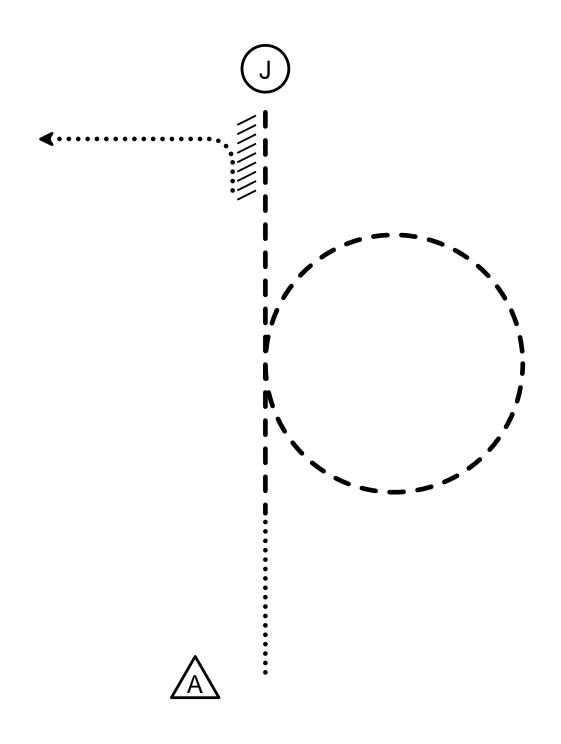


- 1. Walk
- 2. Walk over rails
- 3. Trot
- 4. Extended trot
- 5. Trot
- 6. Walk
- 7. Stop and back 8. 360° both ways (either way first)

**Show:** Spring Fling Open Horse Show

**Date:** 3/17/2024

Classes: 44. All-or-Nothing Jackpot Showmanship



### Be ready at A.

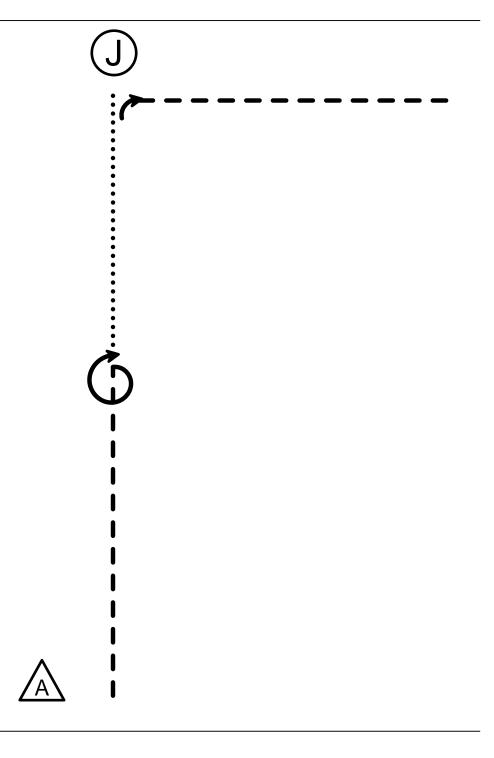
- 1. Walk
- 2. Trot circle right,

- 3. Continue to judge.4. Stop, set up for inspection5. When dismissed, back one horse length, exit at walk

Show: Spring Fling Open Horse Show

**Date:** 3/17/2024

Classes: 45. Small Fry Showmanship



- Be ready at B

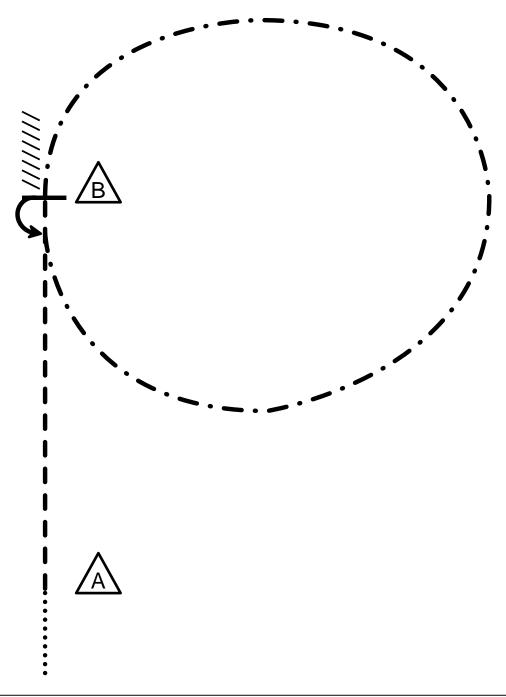
  1. Trot half way to the Judge
- 2. Stop & perform a 360° turn
- 3. Walk to the Judge, stop and set up for inspection
  4. When dismissed perform a 90° turn and trot to the line up or follow the instructions of your ring steward

## **HORSEMANSHIP**

**Show:** Spring Fling Open Horse Show

**Date:** 3/17/2024

Classes: 65. Non-Stock Type W/T Horsemanship 66. Adult W/T Horsemanship 19 & 67. Youth W/T Horsemanship 14-18 68. Youth W/T Horsemanship 10-13



### Be ready before A

- 1. Walk to A
- 2. Jog to B. Stop and turn 180° left
- 3. Perform an extended jog circle to the left
- 4. Stop at B and back approximately one horse length

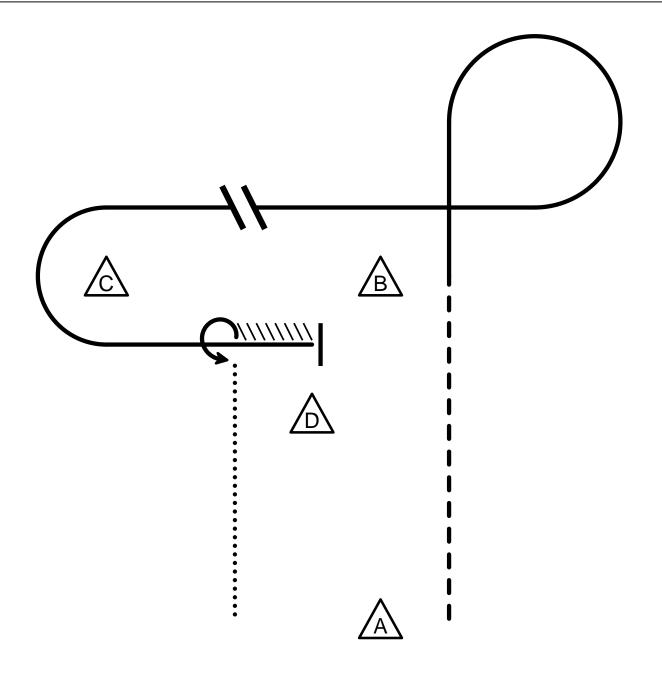
## HORSEMANSHIP

Show: Spring Fling Open Horse Show

Date: 3/17/2024

Classes: 78. Adult Western Horsemanship 19 &

79. Youth Western Horsemanship 14-18 80. Youth Western Horsemanship 10-13



### Be ready at A

- 1. Jog from A to B
- 2. Lope a circle to the right
- 3. Halfway between B and C, perform a simple or flying lead change
- 4. Lope on the left lead to D
- 5. Stop at D and back approximately one horse length6. Spin 3/4 turn to the left and walk off